



REGIONAL DISTRICT OF NANAIMO

2023-2027 RECOMMENDED FINANCIAL PLAN

February 9, 2022 Electoral Area Focus





Financial Impact

Member Summaries





Overview of Estimated Property Tax Change

<u> </u>															
	Ye	Area A Cedar Yellowpoint Cassidy		Area B Gabriola Mudge Decourcey Islands		Area C Extension E.Wellington Pleasant Valley		Area E Nanoose Bay		Area F Coombs Hilliers Errington		Area G French Creek San Pareil Surfside		Area H Bowser Deep Bay	
2023 Total Requisition	\$	3,057,902	\$	2,154,931	\$	1,725,995	\$	3,765,992	\$3	3,343,009	\$ 4	4,290,464	\$ 2	2,432,764	
2022 Total Requisition	\$	2,695,682	\$	1,802,995	\$	1,491,855	\$	3,383,969	\$3	3,220,028	\$ 3	3,808,960	\$ 2	2,205,270	
Change from prior year	\$	362,220	\$	351,936	\$	234,140	\$	382,023	\$	122,981	\$	481,504	\$	227,494	
General Services Property Tax			<u> </u>						<u> </u>						
2023	\$	95.44	\$	71.63	\$	85.89	\$	77.01	\$	98.88	\$	103.34	\$	93.33	
2022	\$	102.84	\$	71.38	\$	92.40	\$	79.95	\$	105.29	\$	99.95	\$	96.71	
Change per \$100,000	\$	(7.41)	\$	0.25	\$	(6.51)	\$	(2.93)	\$	(6.41)	\$	3.39	\$	(3.38)	
Regional Parcel Taxes															
2023	\$	16.00	\$	16.00	\$	16.00	\$	22.63	\$	22.63	\$	22.63	\$	22.63	
2022	\$	14.00	\$	14.00	\$	14.00	\$	18.63	\$	18.63	\$	18.63	\$	18.63	
Change per property	\$	2.00	\$	2.00	\$	2.00	\$	4.00	\$	4.00	\$	4.00	\$	4.00	
2023 Average Residential Value	\$	842,302	\$	737,731	Ś	1,173,330	\$	1,302,858	\$	761,627	\$1	1,024,653	\$	920,365	
2022 Average Residential Value	\$	704,866	<u> </u>	620,109	\$	938,065		1,133,873	-	693,016		942,810	\$	807,643	
2023 RDN Property Tax based on average residential value	\$	820	\$	544	\$	1,024	\$	1,026	\$	776	\$	1,082	\$	882	
2022 RDN Property Tax based on average residential value	\$	739	\$	457	\$	881	\$	925	\$	748	\$	961	\$	800	
Change for average residential value	\$	81	\$	88	\$	143	\$	101	\$	27	\$	121	\$	82	



2023 Tax Increases by Service for Average Valued Home

Service	EA A	EA B	EA C	EA E	EAF	EAG	EAH
Electoral Area Community Planning	\$ 16.71	\$ -	\$ 29.42	\$ 19.75	\$ 7.32	\$ 8.38	\$ 13.02
Area A Recreation & Culture	12.06	-	-	-	-	-	-
VIRL	10.37	8.60	16.73	12.24	7.60	8.34	8.92
Regional Parks	10.07	7.24	12.70	11.85	7.86	9.46	9.32
Southern Community Recreation	8.30	2.58	13.48	-	-	-	-
Administration	5.46	4.64	9.89	6.18	2.04	2.21	4.02
Community Parks	0.83	25.79	29.23	13.52	14.62	16.55	19.61
Northern Community Recreation	-	-	-	10.12	4.51	6.05	6.95
Oceanside Place	-	-	-	4.86	1.12	1.67	2.16
Northern Community Transit	-	-	-	10.60	-	15.53	(3.12)
Ravensong Aquatic Centre	-	-	-	-	11.38	13.01	12.12
Gabriola Island Receation	-	18.04	-	-	-	-	-
Gabriola Transit Contribution	-	7.80	-	-	-	-	-
Emergency Planning	3.59	3.09	5.88	4.68	2.13	2.66	3.17
Electoral Area Administration	1.13	0.87	3.55	0.21	1.48	(2.46)	(0.45)
Southern Community Transit	3.67	-	3.53	-	-	_	-
Solid Waste Management	2.18	1.38	3.06	1.57	0.75	1.56	2.03
Feasibility Studies	(0.19)	(0.01)	5.14	(0.07)	(32.09)	35.37	-
Subtotal	\$ 74.18	\$ 80.03	\$132.61	\$ 95.58	\$ 60.81	\$118.33	\$ 77.75
Other	6.82	7.97	10.39	5.42	(33.81)	2.67	4.25
Tax Increase for average home	\$ 81.00	\$ 88.00	\$143.00	\$101.00	\$ 27.00	\$121.00	\$ 82.00



Services driving Tax Requisition Increase for All EAs

Electoral Area Community Planning (\$293,620)

- \$197,293 for Planner and Planning Technician positions
- \$60,000 Changed Service Levels for implementation of flood plain bylaw and modernizing and updating development permit areas for 6 electoral areas
- \$196,685 for the building admin allocation (which is expected to reduce by \$128,719).

Vancouver Island Regional Library (\$249,740)

 The RDN has representation on the VIRL Board with voting weight based on population.



Services driving Tax Requisition Increase for all EAs

Regional Parks (\$789,869)

- \$428,013 for
 - increased park services due to higher usage which includes but is not limited to gate management, security patrols, washroom/garbage service and snow removal,
 - Regional Parks share of the recommended
 - New Business Administrator position (\$36,655 per Table 2A),
 - Conversion of the Administrative Assistant position from part time to full time and
 - Conversion of the Natural Areas Operations Coordinator from casual to full time,
- \$345,218 increase in contribution to reserve to fund future capital including Nanaimo River Morden Colliery Trail.



Services driving Tax Requisition Increase for All EAs

Emergency Planning (\$91,946)

- \$23,000 increase in Contract Services for ESS Director,
- \$63,312 decrease in surplus carryforward.



Service driving Tax Requisition Increase for EA A, B & C

Southern Community Recreation (\$114,573)

- City of Nanaimo actual Facilities and Sportsfield 2022 results are below estimates previously provided so this tax requisition will be decreased by \$94,209 to \$1,405,924 which will result in a tax requisition change over 2022 of \$20,364 instead of \$114,573;
- This will be incorporated into the financial plan bylaw presentation for February 28, 2023;
- Both RDN and City of Nanaimo costs are shared within this tax requisition

 in this case reduction in City of Nanaimo costs are favorably impacting
 this tax requisition.



Services driving Tax Requisition Increase for EA A Only

Area A Recreation and Culture (\$51,425)

- \$40,000 South Wellington School Transfer to Other Organization,
- \$67,535 Recommended New Positions included in Table A2,
- \$17,500 Contribution to Reserve (used to smooth 2024 tax increase),
- Offset by an increase in carry forward surplus of \$75,000.



Services driving Tax Requisition Increase for EA B Only

EA B Community Parks (\$102,992)

- \$50,000 for Parks and Recreation Master Plan for Gabriola,
- \$40,000 Park Improvements,
- \$4,280 Contribution to Reserve.

Area B Gabriola Island Recreation (\$68,587)

- \$50,000 for Parks and Recreation Master Plan for Gabriola,
- \$9,869 for share of Business Administrator and Superintendent Recreation Program Services (Table A2).

Gabriola Transit Contribution (\$30,510)

Increase in Transfer to GERTIE



Service driving Tax Requisition Increase for EA C Only

EA C Community Parks

- Extension (\$9,063)
 - Increased contribution to reserve,
 - \$1,745 for Share of Business Administrator and Superintendent Recreation Program Services (Table A2).
- E. Wellington (\$17,760)
 - \$10,000 Anders Dorrit Well decommissioning,
 - \$5,000 Meadow Drive Washroom Service,
 - \$2,000 Meadow Drive Vault Door Repair,
 - \$1,745 for Share of Business Administrator and Superintendent Recreation Program Services (Table A2).



Service driving Tax Requisition Increase for EA E only

EA E Community Parks (\$52,471)

- \$25,000 Ainsley Road & Claudet Road Community Park trail surfacing,
- \$10,000 Jack Bagley building security and janitorial costs,
- \$18,418 in Recommended New Positions per Table A2,
- \$38,057 Debt Interest for Blueback Park purchase,
- Offset by \$18,000 reduction in Contribution to Reserve and an increase of \$18,800 in carryforward surplus.



Service driving Tax Requisition Increase for EA F Only

EA F Community Parks (\$62,960)

- \$30,000 Playground surround French Creek School replacement,
- \$25,000 Lefler and Draddock Fencing,
- \$49,628 in Recommended New Positions (Table A2),
- Offset by decrease in Contribution to reserve of \$13,000, expiration of requirement to pay \$15,000 in short term debt for Meadowood Park and a carry forward surplus increase of \$10,000.

Services driving Tax Requisition Increase for EA G only

Feasibility Studies (\$140,735)

Governance and Services Study

EA G Community Parks (\$65,918)

- \$42,000 reduction in Carryforward Surplus,
- \$12,966 in Recommended New Positions (Table A2).



Service driving Tax Requisition Increase for EA H only

EA H Community Parks (\$55,975)

- \$25,000 Light House Country Recreation
- \$15,000 Upgrades for Lighthouse Community Hall
- \$12,996 for Recommended New Positions (Table A2)



Service driving Tax Requisition Increase for EA E, G & H

Northern Community Transit (\$221,329)

- \$16,655 associated with the Handydart Dispatcher position conversion from part time to full time,
- General inflationary increase in operating costs including fuel and CNG.



Services driving Tax Requisition Increase for EA F, G & H

Ravensong Aquatic Centre (\$308,508)

The expansion project is budgeted \$9.7 million for Phase 1 in 2024 and \$21.7 million for Phase 2 in 2026,

The \$308,508 increase in tax requisition is due to the following:

- \$140,000 Additional Amendment Bylaw 899 Referendum,
- \$43,716 increase for the conversion of the Aquatic Maintenance Worker from part time to full time,
- \$90,504 for share of costs associated with recommended new position for Business Administrator and Chief Facility Officer per Table A2,
- general inflation for chemicals and heating costs.



Service driving Tax Requisition Increase for EA E, F, G & H

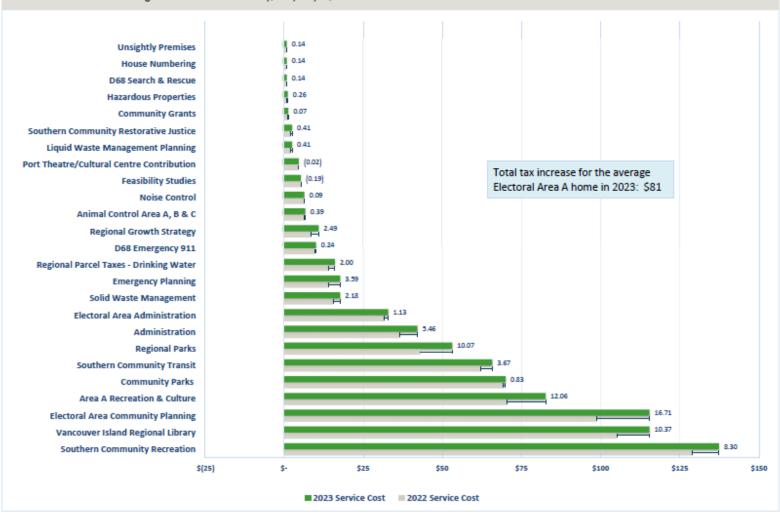
Northern Community Recreation (\$158,176)

- Tax requisition has come down from Jan 17 presentation by \$18,028;
- \$69,476 for Recommended New Position (Table A2);
- The other most significant influence is the decrease in carryforward surplus of \$118,865.



REGIONAL DISTRICT OF NANAIMO SERVICES Electoral Area A Home Tax Change

2023 Total Cost for the average Electoral Area A home (\$842,302) = \$820





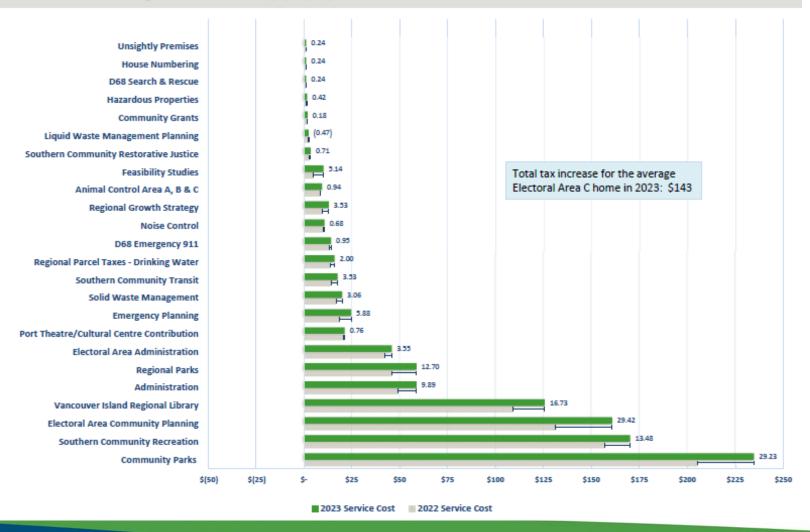
REGIONAL DISTRICT OF NANAIMO SERVICES Electoral Area B Home Tax Change

2023 Total Cost for the average Electoral Area B home (\$737,731) = \$544 0.02 **EV Charging Stations** 0.12 **Unsightly Premises** 0.12 House Numbering 0.12 D68 Search & Rescue 0.23 **Hazardous Properties** 0.06 **Community Grants** Liquid Waste Management Planning (0.38) (0.38) Southern Community Restorative Justice 0.47 Gabriola Taxi Saver Regional Growth Strategy Total tax increase for the average Descanso Bay Emergency Wharf Electoral Area B home in 2023: \$88 (0.01) **Feasibility Studies** Animal Control Area A, B & C 0.33 Noise Control 0.12 Port Theatre/Cultural Centre Contribution D68 Emergency 911 Solid Waste Management **Emergency Planning** Regional Parcel Taxes - Drinking Water Southern Community Economic Development **Electoral Area Administration** Southern Community Recreation Regional Parks Administration Area B - Gabriola Island Recreation **Gabriola Transit Contribution** Vancouver Island Regional Library 25.79 **Community Parks** \$(10) \$120 \$10 \$100 \$110 2022 Service Cost 2021 Service Cost



REGIONAL DISTRICT OF NANAIMO SERVICES Electoral Area C Home Tax Change

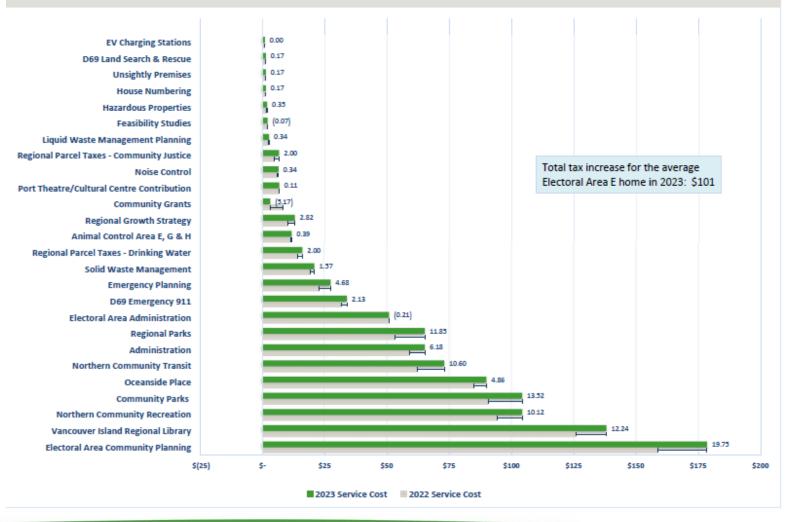
2023 Total Cost for the average Electoral Area C home (\$1,173,330) = \$1024





REGIONAL DISTRICT OF NANAIMO SERVICES Electoral Area E Home Tax Change

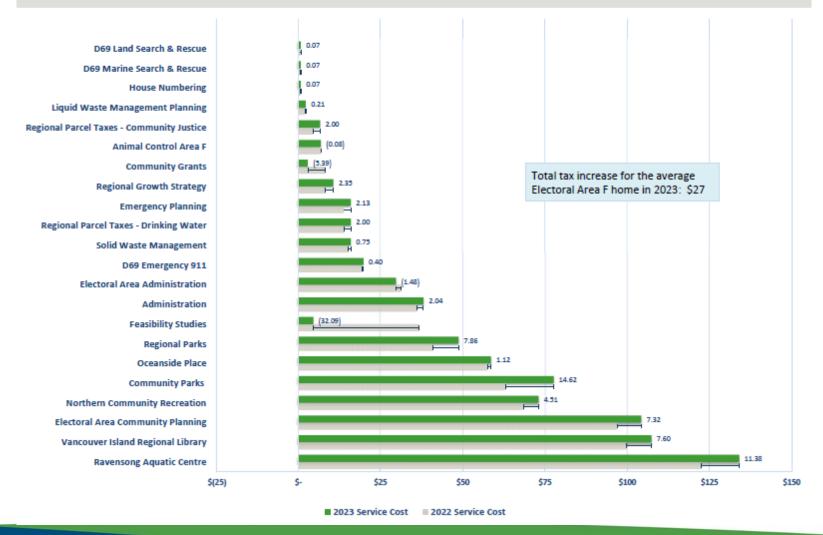
2023 Total Cost for the average Electoral Area E home (\$1,302,858) = \$1026





REGIONAL DISTRICT OF NANAIMO SERVICES Electoral Area F Home Tax Change

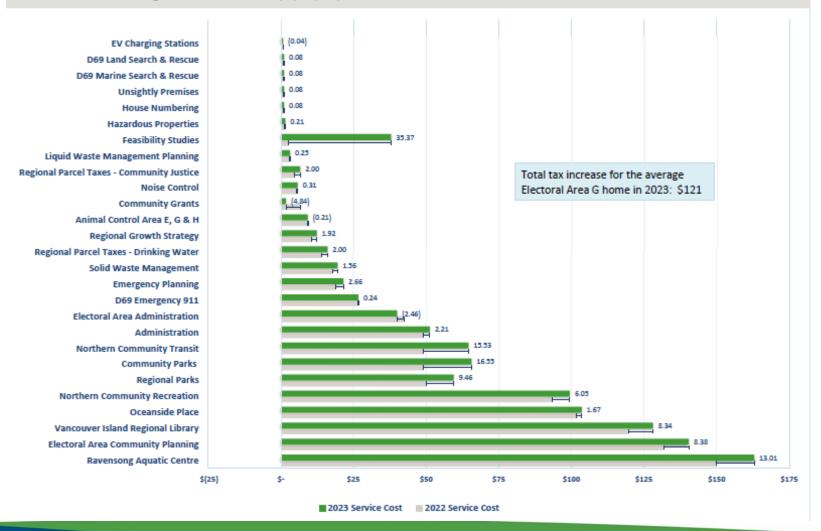
2023 Total Cost for the average Electoral Area F home (\$761,627) = \$776





REGIONAL DISTRICT OF NANAIMO SERVICES Electoral Area G Home Tax Change

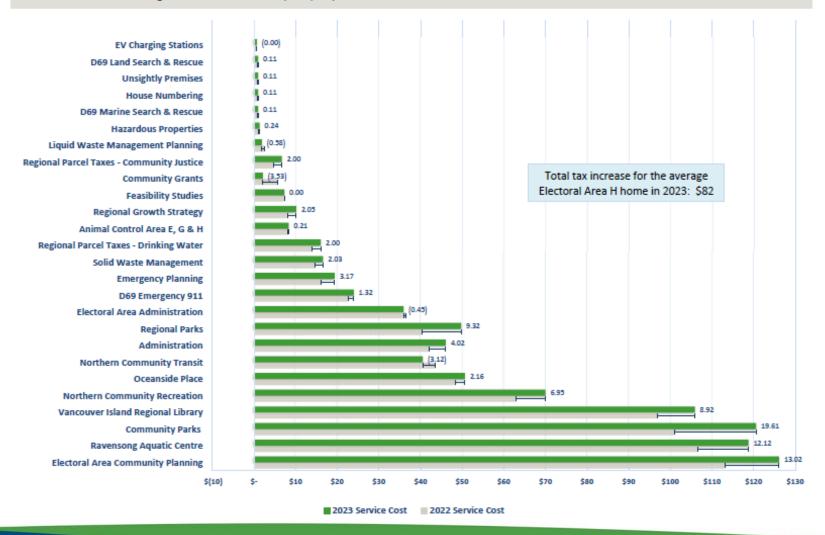
2023 Total Cost for the average Electoral Area G home (\$1,024,653) = \$1082





REGIONAL DISTRICT OF NANAIMO SERVICES Electoral Area H Home Tax Change

2023 Total Cost for the average Electoral Area H home (\$920,365) = \$882





Financial Plan Timeline

•Dec 6: Staffing, New Service Levels & Capital

•Jan 17: Financial Plan-Divisional/Departmental Focus

•Feb 3: Target date for Financial Plan binder distribution

•Feb 8: Financial Plan Municipal Member Summary Focus

•Feb 9: Financial Plan Electoral Area Member Summary Focus

•Feb 14: Updated Financial Plan-Divisional/Departmental Focus

•Feb 28: Recommended Adoption of Financial Plan Bylaw

The Financial Plan Bylaw must be adopted by March 31 of each year in accordance with the Local Government Act.





